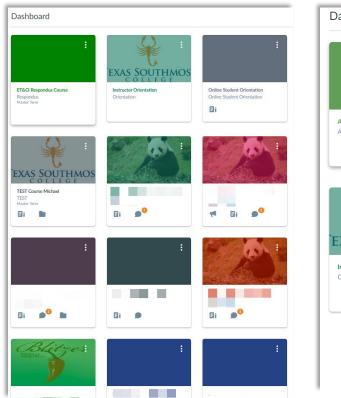
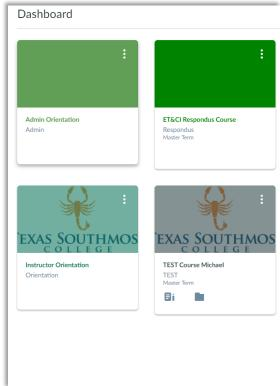


Hiding Course in Canvas Dashboard

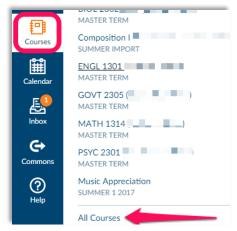
You can hide course cards in your Dashboard using the Courses menu. This is useful for hiding master courses and future enrollments. You will still be able to access the courses via the Courses tab.

Before After



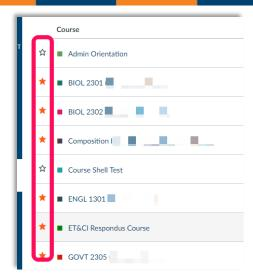


1. Click the Courses tab in the global navigation menu, then click All Courses.



2. Using the star icons, select your "favorite" courses. These courses will be shown in your Dashboard. These changes are saved automatically.





3. Return to the Dashboard to view your changes.